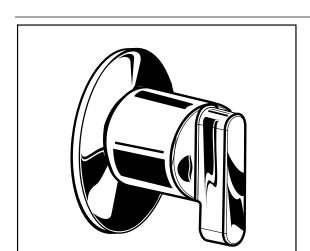
# MOMENTS<sup>TM</sup> ON/OFF & VOLUME CONTROL VALVES



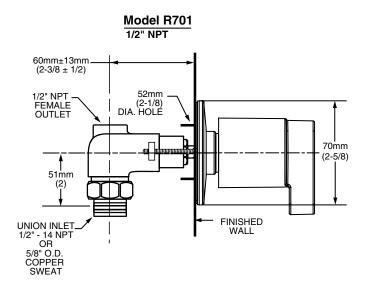
#### **MODEL NUMBER:**

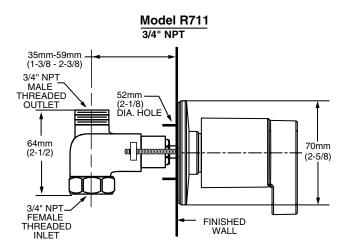
#### TRIM KITS:

☐ T506.700 On/Off & Volume Control Valve Trim Valve Trim ONLY. With Lever handle. LESS Valve.

#### **ROUGH VALVE BODIES:**

- R701 On/Off & Volume Control Valve Rough 1/2" inlet/outlet. Less handle.
- R711 On/Off & Volume Control Valve Rough 3/4" inlet/outlet. Less handle.





#### **GENERAL DESCRIPTION:**

Cast brass valve body. Amarilis washerless ceramic disc valve cartridge. Choice of 1/2" or 3/4" NPT inlets and outlets. Trim is construction.

#### **PRODUCT FEATURES:**

**Brass Construction:** Durable - Excellent in high use applications. Ideal for prolonged contact with water.

**Ceramic Disc Valve Cartridge:** Assures a lifetime of drip-free performance.

#### SUGGESTED SPECIFICATION:

In-wall single valve shall feature a cast brass valve body. Model R701 shall feature combination 1/2" NPT threaded and direct sweat inlets. 1/2" NPT female outlet. Model R711 shall feature 3/4" female inlet. 3/4" male outlet. Shall also feature 1/4 turn washerless ceramic disc valve cartridges. Trim shall be constructed of brass. Fitting shall be American Standard Model # T506.700.\_\_\_\_ (Trim) and R7\_1 (Rough Valve Body).

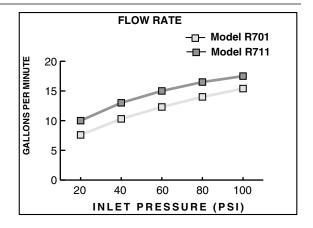


## **MOMENTS<sup>TM</sup> ON/OFF & VOLUME CONTROL VALVES**

### **CODES AND STANDARDS**

These products meet or exceed the following codes and standards:

**ASME A112.18.1 CSA B 125** 



			Finish	Options
KITS*:	Product		Polished Chrome	PVD Stainless Steel
M	Number	Description	002	075
TR	T506.700	On/Off & Volume Control Valve Trim.		

GH VALVE 30DIES	Product Number	Description
Roug	R701	In-wall single valve. 1/2" inlet/outlet. Less handle.
Ä	R711	In-wall single valve. 3/4" inlet/outlet. Less handle.

#### \*\* ROUGHS AND TRIMS MUST BE ORDERED SEPARATELY.



Meets the American Disabilities Act Guidelines and ANSI A117.1 Requirements for the physically challenged.